

FACT SHEET

THIRD QUARTER 2024

The MacKay Advantage

MACKAY SHIELDS

- \$151 Billion AUM¹
- Experienced boutique investment teams
- Specialty fixed income expertise across global fixed income markets including municipal bonds, structured credit, corporate credit and emerging markets debt
- Acquired by New York Life
 Insurance Company in 1984

About EMD Hard Currency

- \$1 Billion AUM²
- Strategy inception date— April 2022

Emerging Markets Debt Team

Valentina Chen, CFA
CO-HEAD & PORTFOLIO MANAGER

Philip Fielding, CFA
CO-HEAD & PORTFOLIO MANAGER

Henry Stipp, PhD PORTFOLIO MANAGER

Christopher Garcia, CFA QUANTITATIVE RESEARCH

Gabriela Sebrell

Daniel Zaczkiewicz CORPORATE ANALYST

1. As of September 30, 2024
2. EMD Hard Currency AUM represents all EMD accounts and sleeves under management that are denominated in hard currency.

For Any Questions

Please contact answers@mackayshields.com

Emerging Market Hard Currency Debt

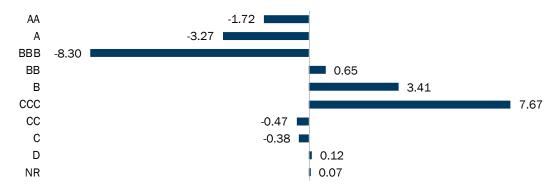
MacKay Shields Emerging Market Hard Currency Debt strategy (the "Strategy") seeks to achieve income and total return by investing primarily in debt securities issued by Sovereigns, Quasi Sovereigns and opportunistically in Corporates that trade in U.S. Dollars from emerging markets offering relatively attractive current market yields after adjusting for pertinent risks. The Strategy is a total return emerging markets debt (EMD) investment strategy which seeks to outperform the EMBI¹ (hard currency) universe. The investment team employs a research-driven, relative value process focused on regional selection, country selection, sector selection, security selection and yield curve positioning while also considering the portfolio's overall duration.

MacKay Shields Representative Account Characteristics | As of September 30, 2024

PORTFOLIO STATISTICS

	Portfolio	Index ¹	Difference
YIELD TO WORST	9.47	8.26	1.21
OPTION ADJUSTED SPREAD	603	446	157
EFFECTIVE DURATION	7.03	6.86	0.17
DURATION TIMES SPREAD	22.29	15.52	6.77
COUPON RATE	5.87	5.22	0.65
CURRENT YIELD	6.58	5.69	0.90
YEARS TO MATURITY	13.19	11.61	1.58
BLOOMBERG CREDIT RATING	BA3	BA1	_
NUMBER OF ISSUERS	82	197	_
# OF SECURITIES	129	985	-

% OVERWEIGHTS AND UNDERWEIGHTS BY RATING²



1. Index = J.P. Morgan EMBI Global Diversified Index

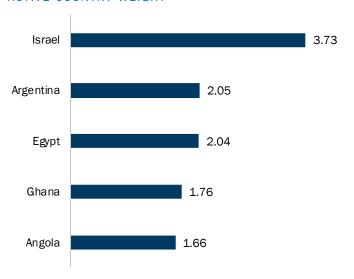
The representative portfolio was selected because it is the oldest account in the composite. The representative portfolio was not selected based on performance. Each client account is individually managed, actual holdings will vary for each client and there is no guarantee that a particular client's account will have the same characteristics. It may not precisely represent every portfolio in the composite. This document is for informational purposes only. Portfolio holdings are subject to change without notice. It is not possible to invest directly into an index. Please see disclosures at the end of this presentation for important benchmark information, including disclosures related to comparisons to an index and index descriptions. Provided as supplemental information to the GIPS reports at the end of this document.

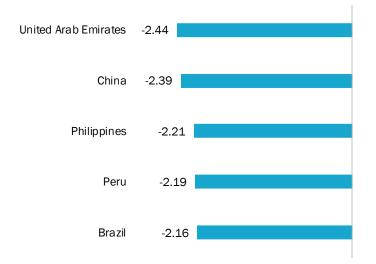
2. Credit Quality is assigned as the middle rating of Moody's, S&P and Fitch; when a rating from only two agencies is available, the lower is used; when only one agency rates a bond, that rating is used.



MacKay Shields Representative Account Characteristics (Cont'd) | As of September 30, 2024

ACTIVE COUNTRY WEIGHT





REGION AND CURRENCY EXPOSURE

MacKay Shield Representative Account					
	Active CTD	Active YTM			
AFRICA	0.40	0.67			
ASIA	-0.22	-0.22			
EUROPE	0.13	0.28			
LATIN AMERICA	-0.29	0.90			
MIDDLE EAST	0.14	-0.09			

ASSET TYPE BREAKDOWN | %

	Representative Account	Index ¹	Difference	
CORPORATE	17.37	_	17.37	
QUASI-SOVEREIGN	18.47	18.61	-0.14	
SOVEREIGN	61.95	81.39	-19.45	
CASH ²	2.32	_	2.32	

The representative portfolio was selected because it is the oldest account in the composite. The representative portfolio was not selected based on performance. Each client account is individually managed, actual holdings will vary for each client and there is no guarantee that a particular client's account will have the same characteristics. It may not precisely represent every portfolio in the composite. This document is for informational purposes only. Portfolio holdings are subject to change without notice. It is not possible to invest directly into an index. Please see disclosures at the end of this presentation for important benchmark information, including disclosures related to comparisons to an index and index descriptions. Provided as supplemental information to the GIPS report at the end of this document.

^{1.} Index = J.P. Morgan EMBI Global Diversified Index

^{2.} Cash = Cash+ currency gain/loss.

CTD = Contribution to Duration; YTM = Yield to Maturity



Led management of ~\$4 billion across Emerging Market Debt sovereigns and corporates prior to joining MacKay

Inclusivity, diversity of thought fostered by varied skills and backgrounds

Collaboration and **alignment** with the Global Credit Team

Team Process Overview





Valentina Chen
CO-HEAD &
PORTFOLIO MANAGER



Philip Fielding

CO-HEAD &
PORTFOLIO MANAGER



Henry Stipp
PORTFOLIO
MANAGER



Christopher Garcia
QUANTITATIVE
RESEARCH



Gabriela Sebrell

CORPORATE

ANALYST



Daniel Zaczkiewicz

CORPORATE
ANALYST

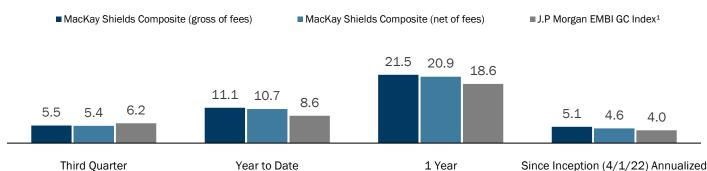
Source: MacKay Shields. For illustrative purposes only. There is no guarantee that investments will be profitable. Individual exposures may vary according to client guidelines and other factors.

EMERGING MARKET HARD CURRENCY DEBT Performance





Period Ending September 30, 2024



Composite Disclosures

	MacKay Shields MacKay Shields								
	Composite Gross	Composite Net	J.P Morgan EMBI	Composite	Benchmark ¹		Composite		Internal
	Returns	Returns	GC Index ¹ Returns	3-Yr St Dev	3-Yr St Dev	No. of	Assets	Firm Assets	Dispersion
Period	(%)	(%)	(%)	(%)	(%)	Accts.	(\$Mil)	(\$Mil)	(%)
2024 (Thru 9/30)	11.1	10.7	8.6	N/A	N/A	≤5	40	150,543	N/A
2023	12.9	12.4	11.1	N/A	N/A	≤5	36	139,163	0.0
2022 (Since 4/1)	-9.8	-10.2	-8.6	N/A	N/A	≤5	32	128.584	N/A

1. J.P. Morgan EMBI Global Diversified Index

The Emerging Markets Hard Currency Debt Composite includes all discretionary emerging markets hard currency debt accounts managed with similar objectives for a full month, including those accounts no longer with the firm. Accounts in the composite seek to achieve income and total return by investing primarily in debt securities issued by Sovereigns, Quasi Sovereigns and opportunistically in Corporates that trade in U.S. Dollars from emerging markets offering relatively attractive current market yields after adjusting for pertinent risks. A total return EMD investment strategy positioned to outperform the EMBI (hard currency) universe. Gross-of-fees composite performance reflects reinvestment of income and dividends and is a market-weighted average of the time-weighted return, before advisory fees, of each account for the period since inception. Net-of-fees composite performance is derived by reducing the monthly gross-of-fees composite returns by .0417%, our highest monthly fee. Policies for valuing investments, calculating performance, and preparing GIPS reports are available upon request. GIPS® is a registered trademark of CFA Institute. CFA Institute does not endorse or promote this organization, nor does it warrant the accuracy or quality of the content contained herein. Performance is expressed in U.S. Dollars. The composite creation and inception date is 4/1/22. All portfolios in the composite are fee-paying portfolios. There can be no assurance that the rate of return for any account within a composite will be the same as that of the composite presented. **Past performance is not indicative of future results.**

MacKay Shields LLC, an SEC-registered investment adviser, claims compliance with the Global Investment Performance Standards (GIPS®) and has prepared and presented this report in compliance with the GIPS standards. The firm has been independently verified from January 1, 1988 through December 31, 2023. The verification report is available upon request. A firm that claims compliance with the GIPS standards must establish policies and procedures for complying with all the applicable requirements of the GIPS standards. Verification provides assurance on whether the firm's policies and procedures related to composite and pooled fund maintenance, as well as the calculation, presentation, and distribution of performance, have been designed in compliance with the GIPS standards and have been implemented on a firm-wide basis. Verification does not provide assurance on the accuracy of any specific performance report. A list including composite descriptions, pooled fund descriptions for limited distribution pooled funds, and broad distribution funds is available upon request. Indices do not incur management fees, transaction costs or other operating expenses. Investments cannot be made directly into an index. The J.P. Morgan EMBI Global Diversified Composite Index is referred to for comparative purposes only and is not intended to parallel the risk or investment style of the portfolios in the MacKay Shields Composite. Internal dispersion is calculated using the equal-weighted standard deviation of annual gross returns of those portfolios that were included in the composite for the entire year. The three-year annualized standard deviation will not be available until March 31, 2025.



Disclosures

SOURCE INFORMATION

"Bloomberg ", "Bloomberg Indices", "Bloomberg Fixed Income Indices, Bloomberg Equity Indices and all other Bloomberg indices referenced herein are service marks of Bloomberg Finance L.P. and its affiliates, including Bloomberg Index Services Limited ("BISL"), the administrator of the indices (collectively, "Bloomberg") and have been licensed for use for certain purposes by MacKay Shields LLC ("MacKay Shields"). Bloomberg is not affiliated with MacKay Shields, and Bloomberg does not approve, endorse, review, or recommend MacKay Shields or any products, funds or services described herein. Bloomberg does not guarantee the timeliness, accurateness, or completeness of any data or information relating to MacKay Shields or any products, funds or services described herein.

ALL ICE DATA INDICES REFERENCED HEREIN (EACH SUCH INDEX, THE "INDEX"), ARE PRODUCTS OF ICE DATA INDICES, LLC ("ICE DATA"), AND ARE USED WITH PERMISSION. ICE® IS A REGISTERED TRADEMARK OF ICE DATA OR ITS AFFILIATES, AND BOFA® IS A REGISTERED TRADEMARK OF BANK OF AMERICA CORPORATION LICENSED BY BANK OF AMERICA CORPORATION AND ITS AFFILIATES AND MAY NOT BE USED WITHOUT BOFA'S PRIOR WRITTEN APPROVAL. ICE DATA, ITS AFFILIATES AND THEIR RESPECTIVE THIRD PARTY SUPPLIERS DISCLAIM ANY AND ALL WARRANTIES AND REPRESENTATIONS, EXPRESS AND/OR IMPLIED, INCLUDING ANY WARRANTIES OF MERCHANTABILITY OR FITNESS FOR A PARTICULAR PURPOSE OR USE, INCLUDING THE INDICES, INDEX DATA AND ANY DATA INCLUDED IN, RELATED TO, OR DERIVED THEREFROM. NEITHER ICE DATA, ITS AFFILIATES NOR THEIR RESPECTIVE THIRD PARTY SUPPLIERS SHALL BE SUBJECT TO ANY DAMAGES OR LIABILITY WITH RESPECT TO THE ADEQUACY, ACCURACY, TIMELINESS OR COMPLETENESS OF THE INDICES OR THE INDEX DATA OR ANY COMPONENT THEREOF, AND THE INDICES AND INDEX DATA AND ALL COMPONENTS THEREOF ARE PROVIDED ON AN "AS IS" BASIS AND YOUR USE IS AT YOUR OWN RISK. INCLUSION OF A SECURITY WITHIN AN INDEX IS NOT A RECOMMENDATION BY ICE DATA TO BUY, SELL, OR HOLD SUCH SECURITY, NOR IS IT CONSIDERED TO BE INVESTMENT ADVICE. ICE DATA, ITS AFFILIATES AND THEIR RESPECTIVE THIRD PARTY SUPPLIERS DO NOT SPONSOR, ENDORSE, OR RECOMMEND MACKAY SHIELDS LLC, OR ANY OF ITS PRODUCTS OR SERVICES.

NOTE TO UK AND EUROPEAN INVESTORS

This document is intended only for the use of professional investors as defined in the Alternative Investment Fund Manager's Directive and/or the UK Financial Conduct Authority's Conduct of Business Sourcebook. To the extent this document has been issued in the United Kingdom, it has been issued by MacKay Shields UK LLP, 80 Coleman Street, London, UK EC2R 5BJ, which is authorised and regulated by the UK Financial Conduct Authority. To the extent this document has been issued in the EEA, it has been issued by MacKay Shields Europe Investment Management Limited, Hamilton House, 28 Fitzwilliam Place, Dublin 2 Ireland, which is authorised and regulated by the Central Bank of Ireland.

NOTE TO CANADIAN INVESTORS

The information in these materials is not an offer to sell securities or a solicitation of an offer to buy securities in any jurisdiction of Canada. In Canada, any offer or sale of securities or the provision of any advisory or investment fund manager services will be made only in accordance with applicable Canadian securities laws. More specifically, any offer or sale of securities will be made in accordance with applicable exemptions to dealer and investment fund manager registration requirements, as well as under an exemption from the requirement to file a prospectus, and any advice given on securities will be made in reliance on applicable exemptions to adviser registration requirements.

IMPORTANT DISCLOSURE

Availability of this document and products and services provided by MacKay Shields LLC may be limited by applicable laws and regulations in certain jurisdictions and this document is provided only for persons to whom this document and the products and services of MacKay Shields LLC may otherwise lawfully be issued or made available. None of the products and services provided by MacKay Shields LLC are offered to any person in any jurisdiction where such offering would be contrary to local law or regulation. This document is provided for information purposes only. It does not constitute investment or tax advice and should not be construed as an offer to buy securities. The contents of this document have not been reviewed by any regulatory authority in any jurisdiction.

This material contains the opinions of certain professionals at MacKay Shields but not necessarily those of MacKay Shields LLC. The opinions expressed herein are subject to change without notice. This material is distributed for informational purposes only. Forecasts, estimates, and opinions contained herein should not be considered as investment advice or a recommendation of any particular security, strategy or investment product. Information contained herein has been obtained from sources believed to be reliable, but not guaranteed. Any forward-looking statements speak only as of the date they are made and MacKay Shields assumes no duty and does not undertake to update forward-looking statements. No part of this document may be reproduced in any form, or referred to in any other publication, without express written permission of MacKay Shields LLC. ©2024, MacKay Shields LLC. All Rights Reserved.

COMPARISONS TO AN INDEX

Comparisons to a financial index are provided for illustrative purposes only. Comparisons to an index are subject to limitations because portfolio holdings, volatility and other portfolio characteristics may differ materially from the index. Unlike an index, individual portfolios are actively managed and may also include derivatives. There is no guarantee that any of the securities in an index are contained in any managed portfolio. The performance of an index may assume reinvestment of dividends and income, or follow other index-specific methodologies and criteria, but does not reflect the impact of fees, applicable taxes or trading costs which, unlike an index, may reduce the returns of a managed portfolio. Investors cannot invest in an index. Because of these differences, the performance of an index should not be relied upon as an accurate measure of comparison.

INDEX DEFINITIONS

J.P. MORGAN EMBI GLOBAL DIVERSIFIED INDEX — The J.P. Morgan EMBI Global Diversified Index (EMBIG) tracks liquid, US Dollar emerging market fixed and floating-rate debt instruments issued by sovereign and quasi-sovereign entities..

Past performance is not indicative of future results.